

Quality System ISO9001 Certified

Environmental Management System ISO14001 Certified





U.S. Patent #5,996,627 & 6,241,487. Other U.S. Patents Applied for

I M2 c T5 II 2GD T5

 $C \in$ 



# **S30** Metallic **Design Level 1 Ball Valve**

Air-Operated **Double Diaphragm Pump** 

ENGINEERING, PERFORMANCE & CONSTRUCTION DATA

INTAKE/DISCHARGE PIPE SIZE CAPACITY AIR VALVE **SOLIDS-HANDLING HEADS UP TO** DISPLACEMENT/STROKE 3" NPT • 3" BSP Tapered 3" ANSI Flange • 3" DIN Flange 0 to 235 gallons per minute (0 to 889 liters per minute) No-lube, no-stall Up to .38 in. (9.65mm) 125 psi or 289 ft. of water .94 Gallon / 3.56 liter (8.6 Kg/cm<sup>2</sup> or 86 meters) design **MODEL S30 Metallic Performance Curve** Performance based on the following: elastomer fitted pump, flooded suction, water at ambient conditions. The use of other materials and varying hydraulic conditions may result in deviations in excess of 5%. 20(34) 40(68) SCFM (M3/hr) 7 100 80 (136) 10Q(170) 6 80 **NPSHR** 80 PSI 120 (204) 5 140 (238) 60 HEAD 3 60 PŠI (4.08 Bar METERS FET 40 40 PSI (2.72 Bar) 30 9.1 2 25 7.6 20 20 6 20 PSI (1.36 Bar) Air Inlet Pressure 15 4.5 1 10 3 5 1.5 0 0 240 20 40 80 100 120 140 160 180 200 220 0 60 U.S. Gallons per minute 300 900 100 200 400 500 600 700 800 Liters per minute **CAPACITY** 

s30mdl1ds-REV0508 Model S30 Metallic Page 1

SANDPIPER® pumps are designed to be powered only by compressed air.

### **Explanation of Pump Nomenclature**

#### S30 Metallic · Design Level 1 · Ball Valve

MODEL	Pump Brand	Pump Size	Check Valve Type	Design Level	Wetted Material	Diaphragm/ Check Valve Materials	Check Valve Seat	Non-Wetted Material Options	Porting Options	Pump Style	Pump Options	Shipping Kit Options	Weight lbs. (kg)
S30B1ABBANS000.	S	30	В	1	Α	В	В	Α	N	S	0	00.	116 (53)
S30B1AEEANS000.	S	30	В	1	Α	Е	Е	Α	N	S	0	00.	116 (53)
S30B1AGTANS000.	S	30	В	1	Α	G	Т	Α	N	S	0	00.	116 (53)
S30B1ANNANS000.	S	30	В	1	Α	Ν	N	Α	N	S	0	00.	116 (53)
S30B1A1EANS000.	S	30	В	1	Α	1	Е	Α	N	S	0	00.	116 (53)
S30B1IBBANS000.	S	30	В	1	Ι	В	В	Α	N	S	0	00.	215 (98)
S30B1IEEANS000.	S	30	В	1	_	E	Е	Α	N	S	0	00.	215 (98)
S30B1IGTANS000.	S	30	В	1	_	G	Т	Α	N	S	0	00.	215 (98)
S30B1INNANS000.	S	30	В	1	_	Ν	Ν	Α	N	S	0	00.	215 (98)
S30B1I1EANS000.	S	30	В	1	_	1	Е	Α	N	S	0	00.	215 (98)
S30B1IEEANS000.	S	30	В	1	_	E	Е	Α	N	S	0	00.	215 (98)
S30B1SBBANS000.	S	30	В	1	S	В	В	Α	N	S	0	00.	194 (87)
S30B1SGTANS000.	S	30	В	1	S	G	Т	Α	N	S	0	00.	194 (87)
S30B1SNNANS000.	S	30	В	1	S	Ν	N	Α	N	S	0	00.	194 (87)
S30B1S1EANS000.	S	30	В	1	S	1	Е	Α	N	S	0	00.	194 (87)
S30B1HGTANS000.	S	30	В	1	Ι	G	Т	Α	Ν	S	0	00.	235 (107)

**Pump Brand** 

S= SANDPIPER®

**Pump Size** 

30= 3"

**Check Valve Type** 

B= Ball

**Design Level** 

1= Design Level

**Wetted Material** 

A= Aluminum

I = Cast Iron

S= Stainless Steel

H= Alloy C

Diaphragm Check Valve Materials

1= Santoprene/Santoprene

2= PTFE-Santoprene/PTFE

B= Nitrile/Nitrile

C = FKM/PTFE

E= EPDM/EPDM

I = EPDM/Santoprene

G= PTFE-Neoprene/PTFE

N= Neoprene/Neoprene

**Check Valve Seat** 

A= Aluminum

B= Nitrile

C= Carbon Steel

E= EPDM

N= Neoprene

Check Valve Seat Cont.

S= Stainless Steel

T= PTFE

V= FKM

**Non-Wetted Material Options** 

A= Painted Aluminum

I = Cast Iron

J= Painted Aluminum w/PTFE Coated Hardware

S= Stainless Steel with Stainless Steel Hardware

Y= Painted Aluminum with Stainless Steel Hardware

Z= Cast Iron with Stainless Steel Hardware

**Porting Options** 

N= NPT Threads

B= BSP (Tapered) Threads

A= ANSI Flange

D= DIN Flange

R= Raised Face 150#
Threaded ANSI Flange

Pump Style

S= Standard

**Pump Options** 

0= None

1= Sound Dampening Muffler

2= Mesh Muffler

**Pump Options, Continued** 

3= High temperature Air Valve w/Integral Muffler

4= High temperature Air Valve w/Sound Dampening Muffler

5= High temperature Air Valve w/Mesh Muffler

♠ 6= Metal Muffler

1 7= Metal Muffler w/Grounding Cable

**Kit Options** 

**▲** 00.= None

P0.= 10-30VDC Pulse Output Kit

A P1.= Intrinsically-Safe 5-30VDC,110/120VAC, 220/240VAC Pulse Output Kit

P2.= 110/120 or 220/240VAC Pulse Output Kit

E0.= Solenoid Kit with 24VDC Coil

▲ E1.= Solenoid Kit with 24VDC Explosion-Proof Coil

E2.= Solenoid Kit with 24VAC/12VDC Coil

▲ E3.= Solenoid Kit with 12VDC

Explosion-Proof Coil

E4.= Solenoid Kit with 110VAC Coil

▲ E5.= Solenoid Kit with 110VAC, 60 Hz Explosion-Proof Coil

E6.= Solenoid Kit with 220VAC Coil

▲ E7.= Solenoid Kit with 220VAC, 60 Hz Explosion-Proof Coil

▲ E8.= Solenoid Kit with 110VAC, 50 Hz Explosion-Proof Coil

▲ E9.= Solenoid Kit with 230VAC, 50 Hz Explosion-Proof Coil

SP.= Stroke Indicator Pins



Note: Pumps are only ATEX compliant when ordered with pump options 6 or 7, and kit options 00, P1, E1, E3, E5, E7, E8 or E9.

s30mdl1ds-REV0508 Model S30 Metallic Page 2



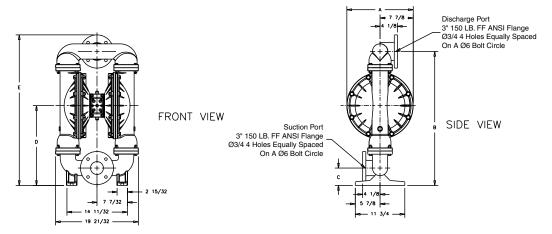
### **A** CAUTION! Operating temperature limitations are as follows:

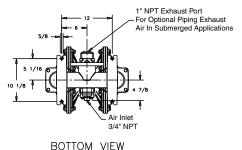
	Operating Temperatures			
Materials	Maximum	Minimum		
<b>Nitrile:</b> General purpose, oil-resistant. Shows good solvent, oil, water and hydraulic fluid resistance. Should not be used with highly polar solvents like acetone and MEK, ozone, chlorinated hydrocarbons and nitro hydrocarbons.	190°F 88°C	-10°F -23°C		
<b>EPDM:</b> Shows very good water and chemical resistance. Has poor resistance to oil and solvents, but is fair in ketones and alcohols.	280°F 138°C	-40°F -40°C		
<b>Neoprene:</b> All purpose. Resistant to vegetable oil. Generally not affected by moderate chemicals, fats, greases and many oils and solvents. Generally attacked by strong oxidizing acids, ketones, esters, nitro hydrocarbons and chlorinated aromatic hydrocarbons.	200°F 93°C	-10°F -23°C		
Santoprene®: Injection molded thermoplastic elastomer with no fabric layer. Long mechanical flex life. Excellent abrasion resistance.	275°F 135°C	-40°F -40°C		
<b>Virgin PTFE:</b> Chemically inert, virtually impervious. Very few chemicals are known to react chemically with PTFE: molten alkali metals, turbulent liquid or gaseous fluorine and a few fluoro-chemicals such as chlorine trifluoride or oxygen difluoride which readily liberate free fluorine at elevated temperatures.	220°F 104°C	-35°F -37°C		
<b>FKM (Fluorocarbon):</b> Shows good resistance to a wide range of oils and solvents; especially all aliphatic, aromatic and halogenated hydrocarbons, acids, animal and vegetable oils. Hot water or hot aqueous solutions (over 70°F) will attack FKM.	350°F 177°C	-40°F -40°C		
Polypropylene:	180°F 82°C	32°F 0°C		

For specific applications, always consult The Warren Rupp Chemical Resistance Chart

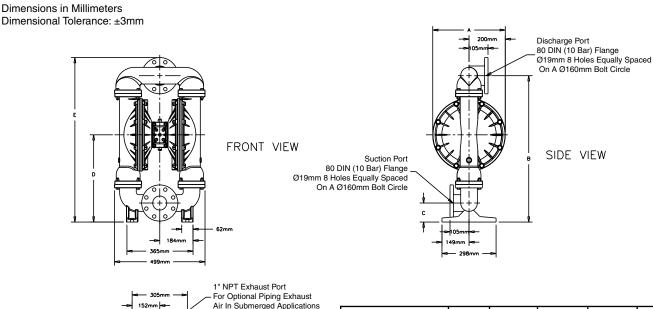
# **Dimensions: S30 Metallic, Flanged Port**

Dimensions in Inches
Dimensional Tolerance: ±1/8"





	Α	В	C	D	Е
Integral Muffler	15 3/4				
Pulse Output Kit	15 3/4				
Aluminum		31 3/4	4 1/8	18 29/32	35 11/16
Stainless Steel		30 27/32	4 7/32	19	35 25/32
Mesh Muffler	16 5/8				
Sound Dampening	16 5/8				
Metal Muffler	16 1/8				

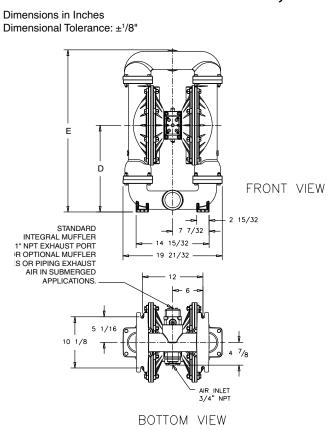


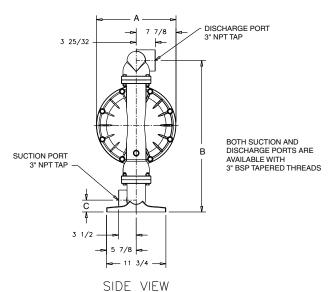
i Ni i Exhausti oit	
→ 305mm → For Optional Piping Exhaust	
→ 152mm → Air In Submerged Applications	
17mm — 129mm — 124mm	
_affle /affle_	
Air Inlet	
3/4" NPT	
BOTTOM VIEW	

	Α	В	C	D	Е
Integral Muffler	400				
Pulse Output Kit	400				
Aluminum		806	105	481	906
Stainless Steel		808	107	483	908
Mesh Muffler	422				
Sound Dampening	422				
Metal Muffler	410				

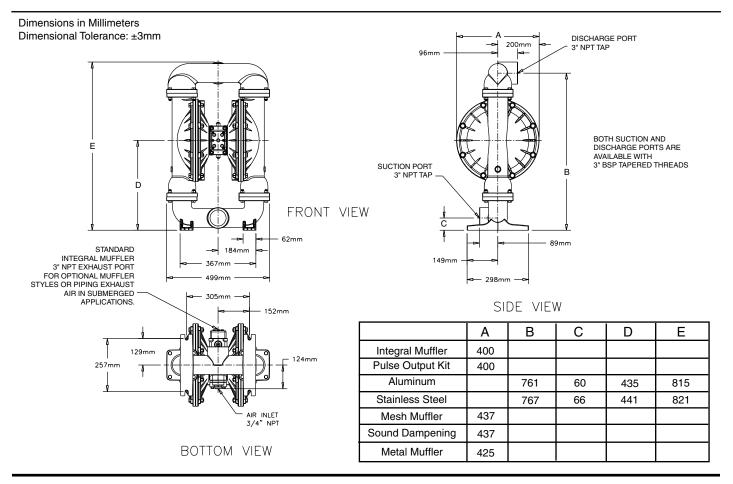
s30mdl1ds-REV0508 Model S30 Metallic Page 4

## **Dimensions: S30 Metallic, Threaded Port**





	Α	В	С	D	Е
Integral Muffler	15 3/4				
Pulse Output Kit	15 3/4				
Aluminum		29 31/32	2 11/32	17 9/64	32 1/16
Stainless Steel		30 3/16	2 9/16	17 23/64	32 9/32
Mesh Muffler	17 3/16				
Sound Dampening	17 3/16				
Metal Muffler	16 3/4				



s30mdl1ds-REV0508 Model S30 Metallic Page 5